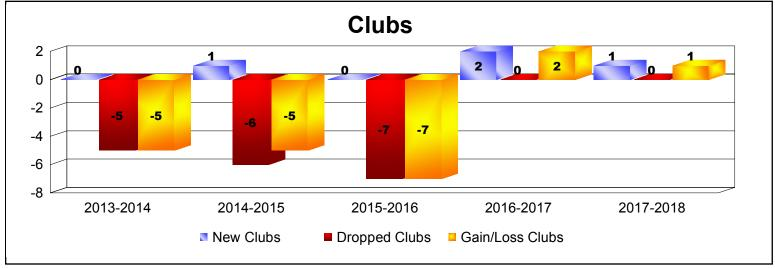
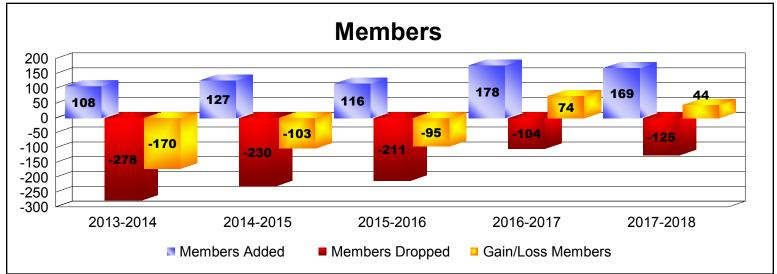
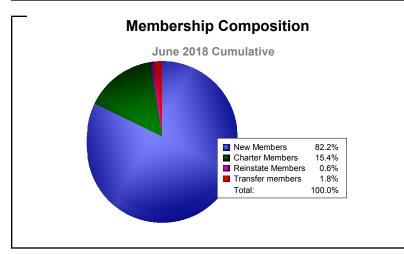
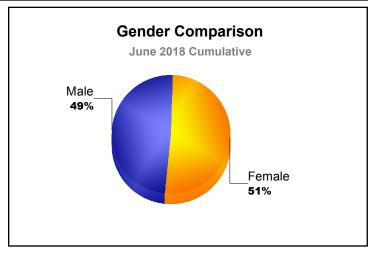
District 126 As of June 2018 Cumulative

Year	New Clubs	Dropped Clubs	Gain/ Loss Clubs	New Members	Charter Members	Reinstate Members	Transfer Members	Total Member Added	Total Members Dropped	Gain/ Loss Members
2013-2014	0	-5	-5	73	15	16	4	108	-278	-170
2014-2015	1	-6	-5	98	22	4	3	127	-230	-103
2015-2016	0	-7	-7	100	5	7	4	116	-211	-95
2016-2017	2	0	2	119	51	2	6	178	-104	74
2017-2018	1	0	1	139	26	1	3	169	-125	44
Average	1	-4	-3	106	24	6	4	140	-190	-50









MBR0065 Page 1 of 1 8/27/2018 9:22:48AM